

Training Course

16th to 24th August 2023

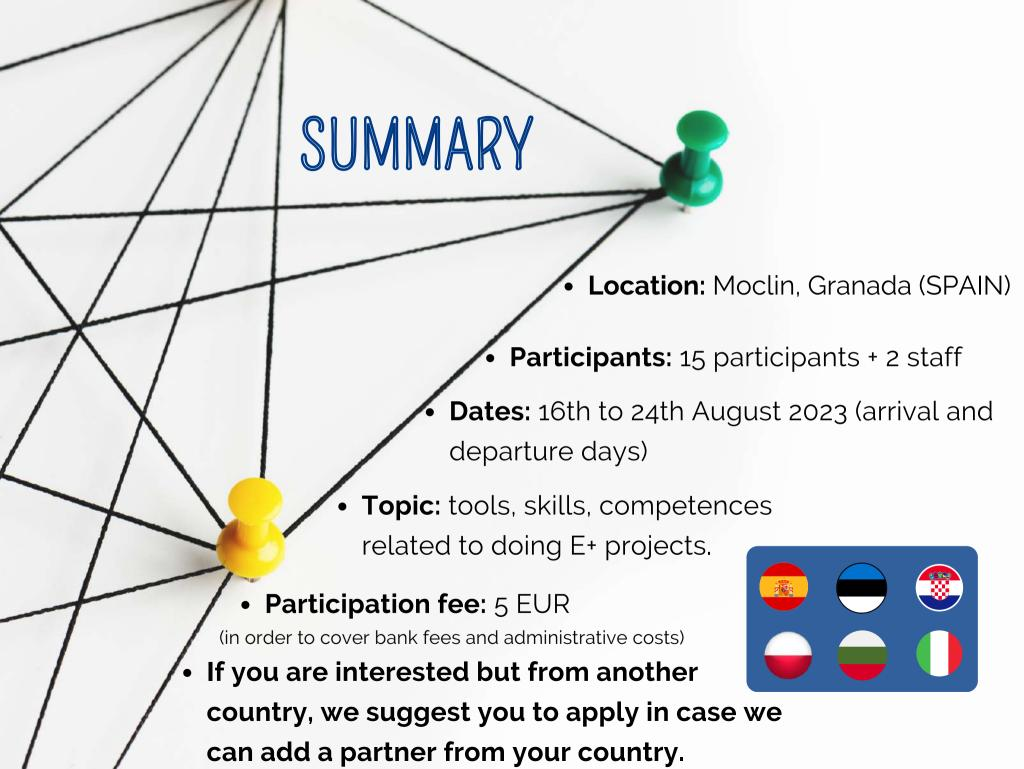
SPAIN











OVERVIEW

During this project participants will gain knowledge, learn tools and develop skills related to organization of E+ projects. Design, writting, preparation, implementation, methods, relevant documents, working tools and sheets, etc.



Specific goals

- Learning about the design and implementation of a project (in general)
- Knowing what's non formal and informal education and guidelines to apply it
- Discovering specific methods and how to implement them (energyzers, reflection sessions, educational methods, teambuildings)
- Learning basic project management skills
- To learn about specific and useful tools and working sheets

Global goals

- Improving foreign languages
- To visit the area and enjoy local / regional culture and options
- Know about other countries culture
- Know about local and regional culture
- Learn about Erasmus+ and its possibilities
- Develop soft skills (public speaking, management of time, teamwork skills, arguing skills, etc.)

Create a small book oprogram of ACTIVITIES methodologies

Hiking

Management of a young

group

Useful sheets

WILL INCLUDE

Visit to Granada

Useful tools

Swimming pool day

Design logistics

Knowing other

Non formal

methods

Preparation of

participants

Design of an

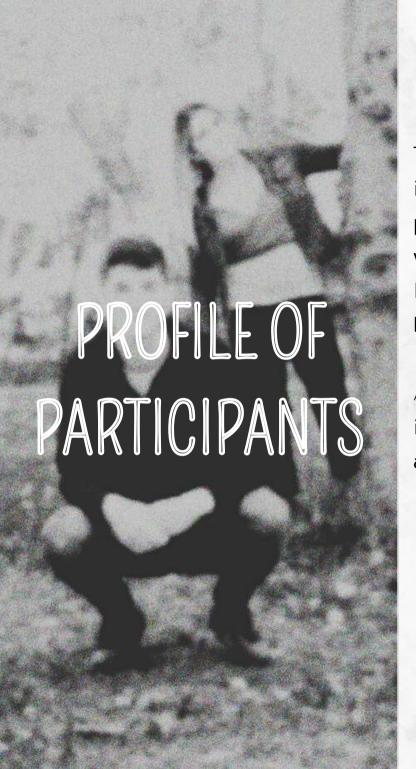
infopack

impact

Environmental



Having fun



General profile

The perfect profile are youth workers (person involved in E+ projects or people who are starting to be. Other profile of youth workers such as teachers, social workers, instructors, etc are also a great profile. Finally, if you aren't but want to train yourself to become this, this is also your project.

Also, if you don't belong to these profiles but you are interested in the learning plan of the project, you are also welcomed to take part.

Specific Requirements

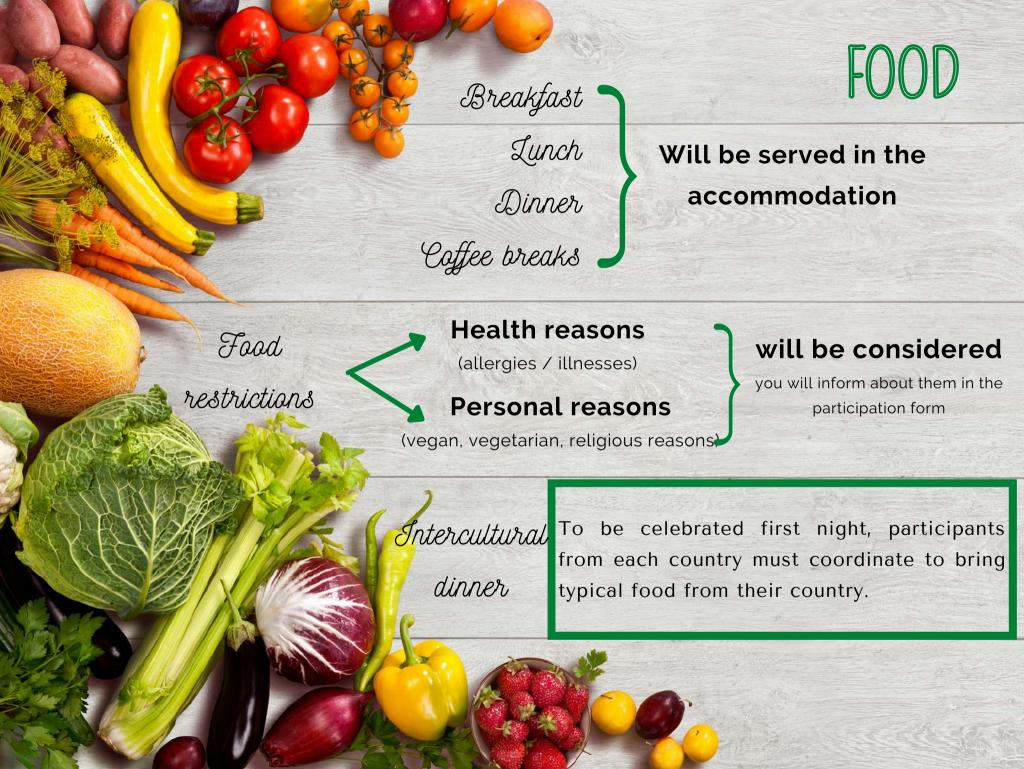
- To be +18 y.o.
- To have the European Health Card
- To consent the use of images in which you appear taken during the mobility with legitimate purposes of the project (dissemination, publication of results, etc.).

SALÓN COME

THE VENUE

The accommodation will be the rural accommodation "Albergue Moclín" in Moclín, a town in Granada province. Participants will be assigned in rooms of 2 with private bathroom.

Click here to see more photos



TRAVEL REIMBURSEMENT

Budget available per country is set according to distance bands provided by Erasmus+.

To be entitled for reimbursement you must:

- Take part in the whole project
- Follow the travel instructions
- Execute tasks assigned to participants, including dissemination tasks.
- Follow basic rules of coexistence

Travel costs will be reimbursed through a bank transfer after delivering invoices / tickets. 5 EUR from participation fee will be deducted in the transfer.







KEEP YOUR INVOICES, TICKETS AND BOARDING PASSES

- We will require these documents for the reimbursement of your travel costs.
- During the mobility we will explain how to deliver them to us. Don't send them yet.
- Electronic documents are prefered (you don't have to print anything).
- We need Boarding Passes of the flights. Be careful because they expire from your phone app after the flight. Screen shots for are valid for BP. Also PDF or physical formats.



TRAVEL RULES

- 2nd class is mandatory.
- Transfer by Taxi/Uber (or similar) is not elegible for reimbursement unless there is no other option by public transportation. Check with us in advance if you need it.
- Only one hand baggage per person is elegible for reimbursement unless the airline offers a big baggage for free. There is a washing machine in the accommodation.
- Seat allocation is not elegible for reimbursement. Make sure you don't pay for this.
- Blablacar (or similar) is allowed as means of transport. Just keep the e-ticket.

TRAVEL INSTRUCTIONS





YOU HAVE A WINDOW OF THREE DAYS FOR YOUR TRIP BOTH IN ARRIVAL AND DEPARTURE

- This means that tickets will be elegible to be reimbursed if their dates are between 13th and 27th August both included.
- Expenses during those days are on your own.



ONCE YOU ARE SELECTED, YOU DO NOT NEED OUR APPROVAL TO PURCHASE TICKETS, BUT...

You must purchase an option that allows you to arrive/leave Moclin by bus. If you
need to take an early flight, leaving the accommodation the previous day is an option.
You can contact us in case you have doubts if your option is suitable. Also contact us
if you don't find a suitable flight so we can try to find out a solution.

ARRIVAL → The last bus from Granada to Moclin leaves at 19h 40.

□EPARTURE → Earliest bus leaves Moclin at 7am, arriving to Granada around 7:45





HOW TO REACH MOCLÍN?

GET TO GRANADA



Main destination airports

(in priority order)



Bus (Alsa) — click here

There is a direct bus each 1-2h from Malaga airport to Granada.



Granada airport is tiny but you can consider it if reaching Malaga is not possible.

3 OTHER

In the situation that none of them fits your plans, you can consider Madrid or Seville airport.



Ask for our advice if you have any doubt regarding transportation in Spain.

In the case that you don't find a suitable flight enabling you to reach the buses to the accommodation in time, communicate with us so we can design a solution.

important

ilf you arrive to Seville / Madrid, AVE trains are not allowed.



HOW TO REACH MOCLÍN?

GET TO THE ACCOMMODATION



HOW?

By the bus number 323.

WHERE?

At "Paseillos Universitarios" bus stop (see image 1 in next slides)

GET OFF

At Moclin

Just walk to the acommodation, bus stop is 50 m away

WHEN?

Departures at 14h 30 and 19h 40. You can come with the option that fits you better.

HOW LONG?

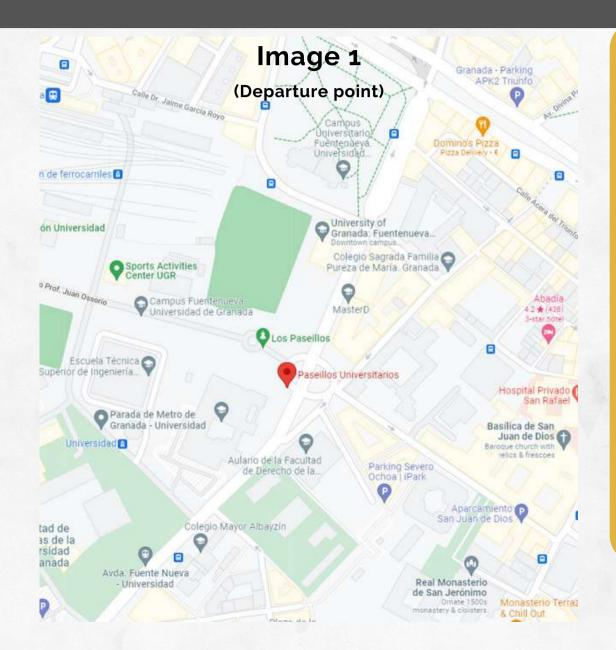
It takes around 1h.

About the arrival day (16th) There is no program. It's just about settling down, know the people, the place...

Only dinner will be served, around 20h 30 (when participants arrive).



HOW TO REACH MOCLÍN?



Other advices

Rural buses

It's a rural transportation, have cash at your disposal because they won't accept card.

IMPORTANT!!

Plz, if possible, have exact amount of cash (3,05 €). Or pay tickets together. The driver might not have enough change for everyone.

Be on time

We suggest you to be, at least, 10 min prior to departure to make sure you are in the right spot and that you don't miss the bus, as 19h 40 is the last bus.



PARTICIPANT'S TASKS

INTERCULTURAL

DINNER To be celebrated first night, participants from each country must coordinate to bring typical food and drinks from their country. This will be the dinner this day.



WHO WE ARE

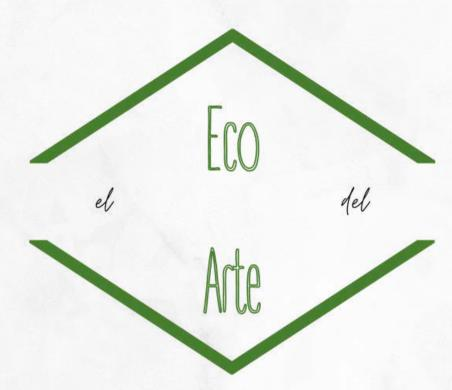
El ECO del Arte is a young organization created in 2019 by former workers from Youth Europa Spain who split apart.

Our staff has **5 years of experience** in the Erasmus+ field, during which we have executed **more than 20 projects** under different organizations. Click <u>here</u> to see the video of one of our projects.

We are based in Andalusia (south of Spain). But we also carry out projects in other regions (specially Madrid).

As our name claims, El ECO del Arte focuses in **environmental and artistic / creative topics**. However, in our projects we approached diverse topics like:

- · cook and nutrition
- environment
- healthy lifestyle
- sports
- chess
- photography
- making films
- documentaries
- new technologies and digital tools
- synergy and emotions



We are building our website. But if you want to find out about our future projects you can follow us in our recently created social networks!!





APPLICATION CAN I SEND MY APPLICATION O



Participant countries are Estonia, Spain, Italy, Poland, Bulgaria and Croatia. However, if you fit the profile but come from another country we still suggest you to apply in case we can make it possible. Specially if you live very near to one of these countries.

