

### What is Canva?

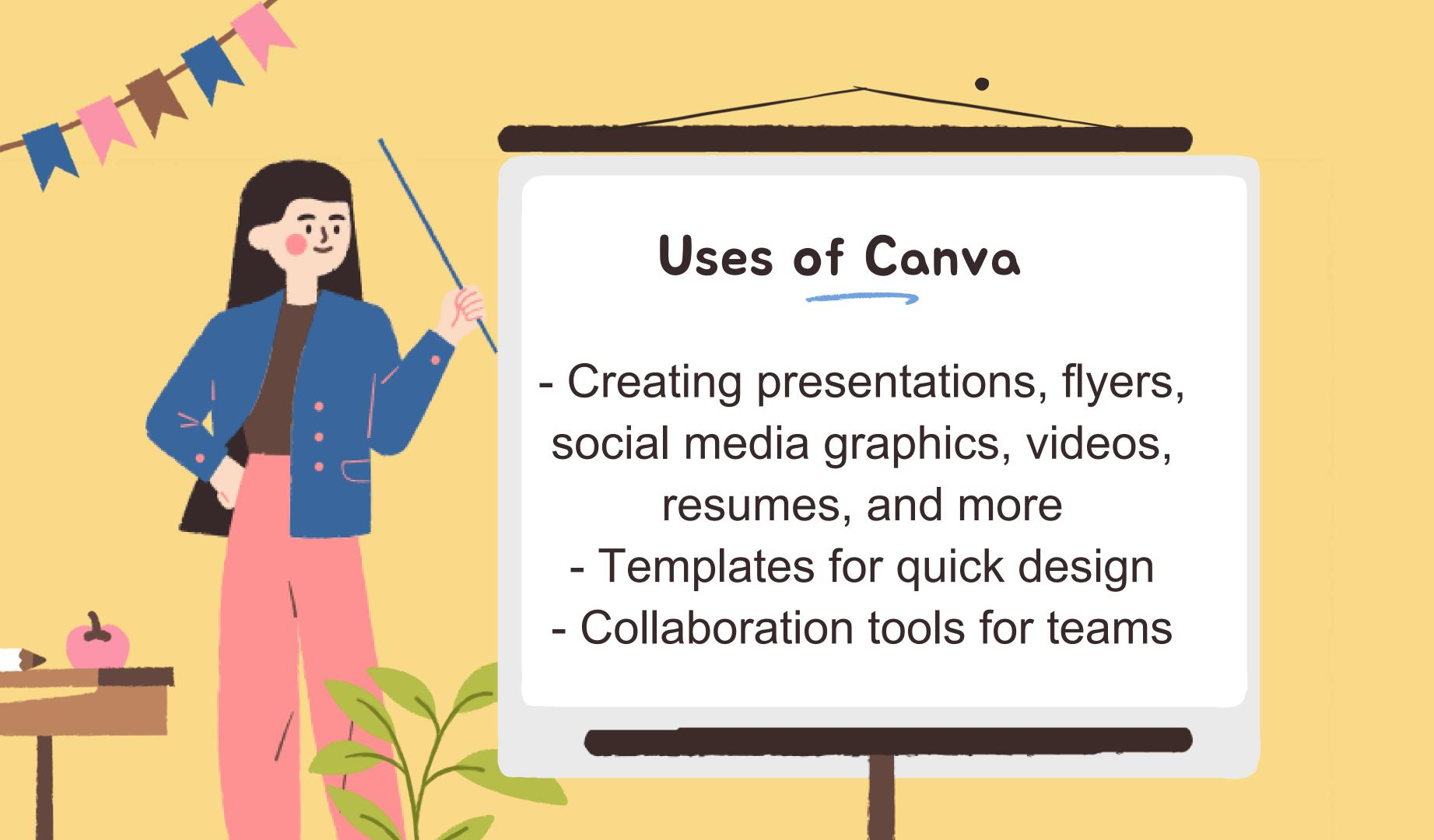
A free online graphic design platform

- Used for creating social media posts,
presentations, posters, etc.

Drag-and-drop interface

## Who Can Use Canva?





#### How to Use Canva

(Step-by-Step)

- 1. Sign up or log in
- 2. Choose a template or start from scratch
- 3. Drag and drop elements
- 4. Customize text, images, colors
- 5. Download or share your design



#### Key Features

Easy Drag-and-Drop Interface – No design skills needed.

**Thousands of Templates** – For social media, resumes, presentations, etc.

**Design Elements Library** – Photos, icons, videos, audio, and more.

**Brand Kit (Pro)** – Save logos, colors, and fonts.

**Team Collaboration** – Edit and comment in real-time.

**Magic Resize (Pro)** – Resize designs for multiple platforms instantly.

**Al Tools** – Magic Write (Al text), Text to Image, Background Remover.

**Video & Animation** – Basic editing and motion features.


**Cross-Platform** – Works on browser, mobile, and desktop.

Flexible Export Options – Download as PNG, PDF, MP4, etc., or share online.



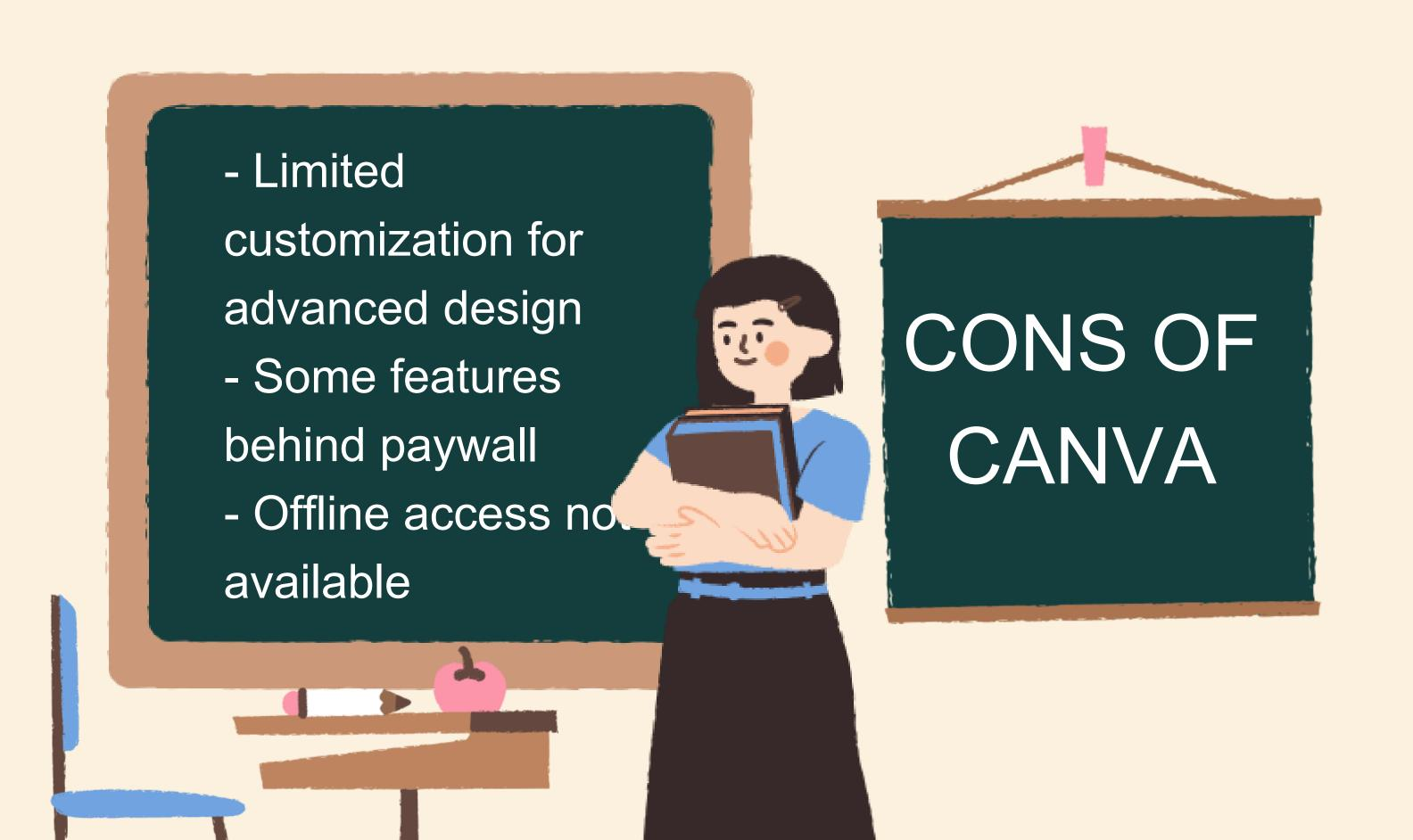
#### Canva Free vs Pro

Feature | Free Plan | Pro Plan
Templates | Limited | Unlimited
Storage | 5 GB | 1 TB
Brand Kit | No | Yes
Magic Resize | No | Yes
Background | No | Yes









#### CONCLUSION

- Canva is a versatile and powerful tool for everyone
- Ideal for quick, beautiful designs
- A must-have tool for modern communication



# Thank YOU...

